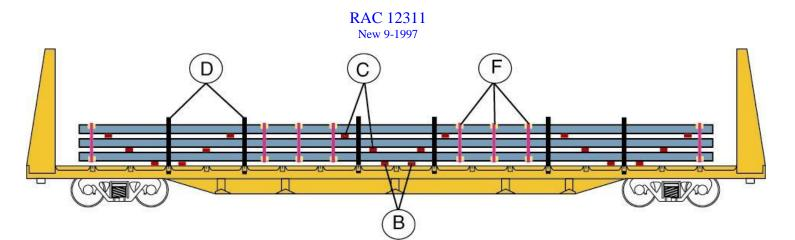
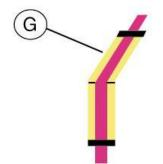
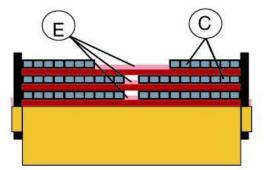


## BILLETS, STEEL, MINIMUM 45 FT. IN LENGTH FLAT CARS OVER 48 FT. IN LENGTH EQUIPPED WITH PERMANENT END BULKHEADS







Item	No. of Pcs.	Description
А		Vacant.
В	6	Bearing Pieces: Hardwood, 4 in. x 4 in. length to be equal to width of car floor, in one piece and preferably rough. Locate as shown in drawing.
С	6 per pile	Separators: Hardwood, 4 in. x 4 in. length to be equal to width of pile. Locate as shown in drawing.
D	12	Stakes: Hardwood, 4 in. x 4 in. extending a minimum of 6 in. above top of load. Locate as shown in drawing.
Е	2 per pile.	Laminated Filler blocks: Lumber, length to suit. Locate and secure on the 2 <sup>nd</sup> and 5 <sup>th</sup> items "B" and "C".



## BILLETS, STEEL, MINIMUM 45 FT. IN LENGTH FLAT CARS OVER 48 FT. IN LENGTH EQUIPPED WITH PERMANENT END BULKHEADS

## RAC 12311 (concluded) New 9-1997

Item	No. of Pcs.	Description
F	8	Encircling Bands: 2 in. x .044 in. high-tension bands. Locate approximately 2 ft. from each end of load and others spaced equally as shown on drawing.
G	4 per band.	Band protectors: steel corner protectors. Locate as shown on drawing.

## Notes:

- 1. Load must be centrally located on car.
- 2. Void between stub stakes and guide rails must be filled with suitable filler.
- 3. Inspect stake pockets for cracks in welds and or deformity prior to attaching securement.

For further details see General Rules.